







Swivel castor with total brake mounted behind:

441h 08R080c ZLD-5

On request



Technical data

Diameter		80 mm
Tread width		22 mm
Height		110 mm
Offset		35 mm
Bolt hole diameter		12,5 mm
Load capacity		70 kg

Technical description

Stable sheet steel design and proven technology

Easy running double ball bearing for good manoeuvrability

Sealing ring in swivel head

Wheel

solid rubber tyre black (Shore A 80)

sheet steel metal rim zinc passivated

roller bearing