

Swivel castor with total brake mounted behind:









360h 00G050x ZPC

On request

RHOMBUS 



Technical data

Diameter		50 mm
Tread width		2X20 mm
Height		73 mm
Offset		25 mm
Top plate dimensions		60x60 mm
Top plate hole diameter		6 mm
Dist. between holes		46x46 mm
Load capacity		60 kg

Technical description

sheet steel metal housing

swivel bearing with double ball race

zinc passivated



Wheel

polyamide black

plain bearing